Key Stage 1—Our United Kingdom—Summer 2nd 2025

Week 1:






















Week 5:







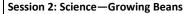
Week 7 (14th July-18th July) Activities Week



Session 1: Science Hook

LO: I am learning about what plants need to grow. now

press PLANTS (KS1) When the crops in the play village fail, it's up to the children to work out where is best to plant the last remaining bulbs and seeds.



LO: I am learning to perform simple tests.

Children given the correct materials to grow a bean plant. Children to decide on what they are going to do with the materials to ensure the beans grows. Children to revisit the beans throughout the term to check their progress.



Session 3: Science—Tree Spotting

LO: I am learning to identify and name a variety of common wild and garden plants, including deciduous and evergreen

Children to go into the forest to study the different trees. The children will have a go at identifying the different types using a tree ID card.



Session 4: Science—Leaf Sorting

LO: I am learning to identify and name a variety of common wild and garden plants, including deciduous and evergreen trees .

Children to learn about deciduous and evergreen trees. Children to have a collection of leaves to explore and sort by shape, size and colour



Session 5: Science—Flower Comparison

LO: I am learning to identify and name a variety of common wild and garden plants including deciduous and evergreen

Session 8: Geography—Where Are We?

LO: I am learning to name, locate and identify characteristics of

the four countries and capital cities of the United Kingdom and

Children to look at a range of different common garden and wild flowers. Childre to make comparisons of two types of flowers.

its surrounding seas.



Session 6: Science — Roots and Shoots

LO: I am learning to identify and describe the structure of plants and trees.

Children to pick some weeds and look at the different parts of the plants. Children to explore the role of the roots and label the different parts of the plant.



Session 9: Geography — Scavenger Hunt

LO: I am learning to name and locate areas of the U.K. using Digimap clues.

Children to use Digimaps on the iPads to complete a scavenger hunt to identify different locations around the UK. Children will identify which country each symbol on the map is in.



Session 7: Science - Bean Observations

LO: I am learning to identify and describe the structure of plants and trees.

Children to make final observations to clarify what a plant needs to survive and evaluate their results of their experiment.



Session 11: Geography—Physical and **Human Features of the Four Nations**

Children to look at atlases and a variety of maps

to find out about the location of the four nations

of the United Kingdom. Children to label a map

of the UK with the four different countries.

LO: I am learning to use basic geographical vocabulary.

Children to look at the most famous features in our four nations and find out where they are located in the UK. Children to match the feature to the different countries.





Session 10: PSHE/Geography — British Values

LO: I am learning to identify what British Values are.

In this lesson the children will identify what some of the traditions of Britain are and will learn about what British Values are. The children will create a poster sharing what our British Values are.



Session 12: Geography—Celebrating Britain

LO: I am learning to compare different traditions from around the world.

Children to learn about the different countries of the UK and the different cultures and traditions. Children to have a special afternoon celebrating all things quintessentially

Including Press Play: The UK visit to Buckingham Palace.



Session 13: Art: Exploring Lowry

LO: I am learning to use images and symbols to name and describe feelings and ideas.

Children to discuss the different Lowry pieces of art.

Teacher to use Lowry Painting creator and children to all have a go at making their own piece, using ICT.



Session 14: Art: Drawing Skills

stick people. Children to practice.

LO: I am learning to work in a combined way, with confidence, to draw places and objects (drawing).

Children to look at this Lowry piece. Teach the skills of drawing the building and then show children how to draw his famous



Session 15: Art: Layering Lowry

LO: I am learning to add detail to artwork.

Children to use the drawing skills practised in the previous lesson to have a go at recreating a Lowry piece, much like this on here.



PE: GetSet4PE

Athletics

Striking & Fielding

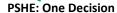


Year 1: Let's perform together!

Year 2: Our big concert



Why do Christians pray to God and worship him?



Year 1: (OW) Baseline Assessment, Growing in Our World (HW) Baseline Assessment

(FS) Baseline Assessment, Hoax Calling



Year 2: (OW) Living in Our World, Working in Our World

(HW) Is it Safe to Eat or Drink? (FS) Petty Arson, Texting Whilst Driving



Computing: Purple Mash

Year 1: Unit 1.9- Technology outside

Year 2: Unit 2.7/8- Making music/

Presenting idea